

SRC1201SF

NPN Silicon Transistor

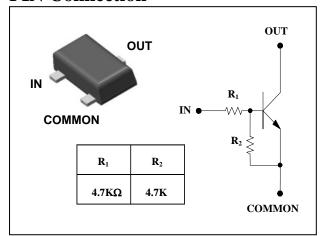
Descriptions

- Switching application
- Interface circuit and driver circuit application

Features

- With built-in bias resistors
- Simplify circuit design
- Reduce a quantity of parts and manufacturing process
- High packing density

PIN Connection



Ordering Information

Type NO.	Marking	Package Code
SRC1201SF	<u>RC1</u> □ ②	SOT-23F

①Device Code ②Year&Week Code

Absolute Maximum Ratings

(Ta=25°C)

Characteristic	Symbol	Rating	Unit
Output voltage	Vo	50	V
Input voltage	Vı	20,-10	V
Output current	I _O	100	mA
Power dissipation	P_{D}	200	mW
Junction temperature	T_J	150	°C
Storage temperature range	T _{stg}	-55 ~ 150	°C

Electrical Characteristics

(Ta=25°C)

Characteristic	Symbol	Test Condition	Min.	Тур.	Max.	Unit
Output cut-off current	I _{O(OFF)}	$V_0 = 50V, V_1 = 0$	-	-	500	nA
DC current gain	Gı	$V_0 = 5V$, $I_0 = 10mA$	30	55	-	-
Output voltage	V _{O(ON)}	I _O =10mA, I _I =0.5mA	-	0.1	0.3	V
Input voltage (ON)	$V_{I(ON)}$	$V_0 = 0.2V$, $I_0 = 5mA$	-	1.5	2.0	V
Input voltage (OFF)	V _{I(OFF)}	$V_0 = 5V$, $I_0 = 0.1 \text{mA}$	1.0	1.2	-	V
Transition frequency	f _T *	$V_O=10V$, $I_O=5mA$, $f=1MHz$	-	200	-	MHz
Input current	I ₁	$V_1 = 5V, I_0 = 0$	-	-	1.8	mA
Input resistor (Input to base)	R ₁	-	3.3	4.7	6.1	KΩ
Input resistor (Base to common)	R_2	-	3.3	4.7	6.1	ΚΩ

^{* :} Characteristic of transistor only

KSD-R5C002-000 1

SRC1201SF

Electrical Characteristic Curves

Et 4 D E

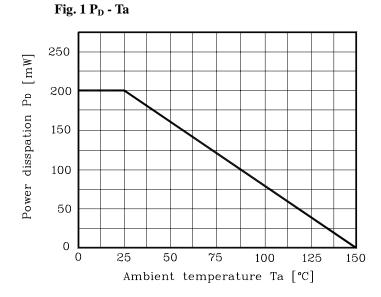


Fig. 2 I_{O} - $V_{I(ON)}$

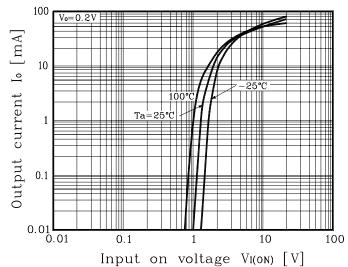


Fig. 3 I_O - $V_{I(OFF)}$

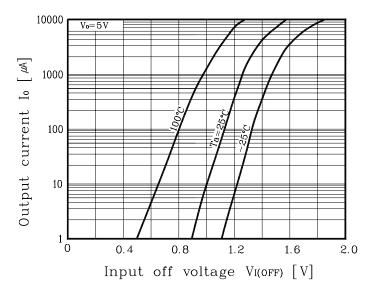
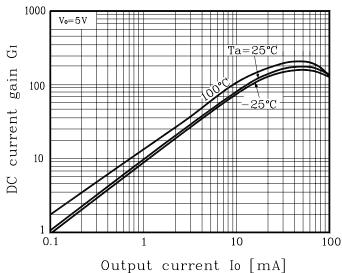
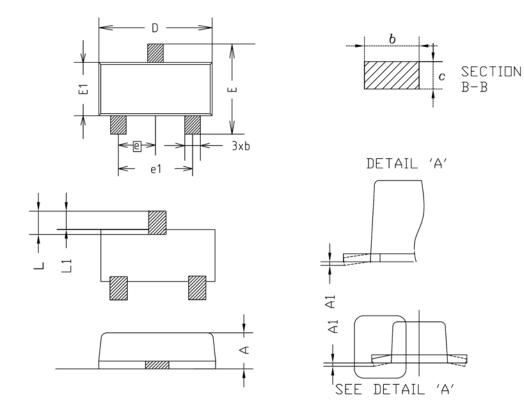


Fig. 4 G_I - I_O



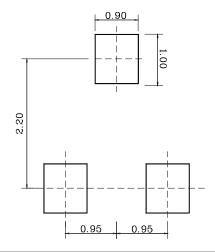
SRC1201SF

Outline Dimension



SYMBOL	1	NOTE			
STIBUL	MINIMUM	NDMINAL	MAXIMUM	NUIE	
Α	0.80	0.90	1.00		
A1	0.00	-	0.10		
b	0.35	0.40	0.45		
C	0.10	0.15	0.20		
D	2.80	2.90	3.00		
E	2.30	2.40	2.50		
E1	1.50	1.60	1.70		
е	0.95BSC				
e1	1.80	1.90	2.00		
L	0.48	0.58	0.68		
L1	0.30	-	0.50		

*Recommend PCB solder land [Unit: mm]



The AUK Corp. products are intended for the use as components in general electronic equipment (Office and communication equipment, measuring equipment, home appliance, etc.).

Please make sure that you consult with us before you use these AUK Corp. products in equipments which require high quality and / or reliability, and in equipments which could have major impact to the welfare of human life(atomic energy control, airplane, spaceship, transportation, combustion control, all types of safety device, etc.). AUK Corp. cannot accept liability to any damage which may occur in case these AUK Corp. products were used in the mentioned equipments without prior consultation with AUK Corp..

Specifications mentioned in this publication are subject to change without notice.